SFI-CSSS Week 3

Van Savage June 28, 2023

"Sooner or later in life we all discover that perfect happiness is unrealizable, but few of us pause to consider the opposite: that so, too, is perfect unhappiness. The obstacles preventing the realization of both of these extreme states are of the same nature: they derive from our human condition, which is hostile to everything infinite. Our ever inadequate knowledge of the future opposes it, and this is called, in the one instance, hope and, in the other, uncertainty about tomorrow. The certainty of death opposes it, for death places a limit on every joy, but also on every sorrow. Our inevitable material cares oppose it, for, as they poison every lasting happiness, they just as assiduously distract us from our misfortunes, making our awareness of them intermittent and hence bearable."

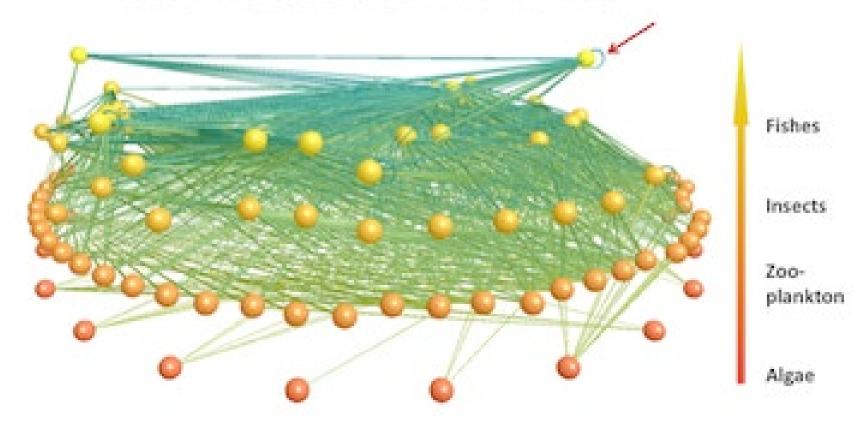
--Primo Levi

#### Complexity and Stability

Many biological systems and complex systems seem large, complex, and stable.

Do these features reinforce each other, tradeoff against each other, or do systems have to be special to achieve all of this?

#### Complexity and Stability—predator-prey food web Little Rock Lake Food Web



92 species, 997 links, 11 links/species

In 1972, Robert May showed that randomly generated food webs decreased in stability as they increased in complexity. This result was paradoxical to many ecologists who experienced the opposite pattern in nature. This is the basis for the long-standing *diversity vs. stability* debate in ecology.

-Wilmers, Sinha, and Brede (SFI Summer School) *Oikos* 2002

#### Review of May's model

### May's dynamical equations on network

#### $\dot{\mathbf{X}}(t) = A\mathbf{X}(t)$

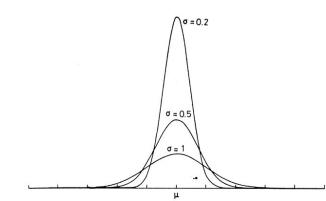
X—vector of population abundances at each node

A—Interaction matrix of strength of connections between nodes/species

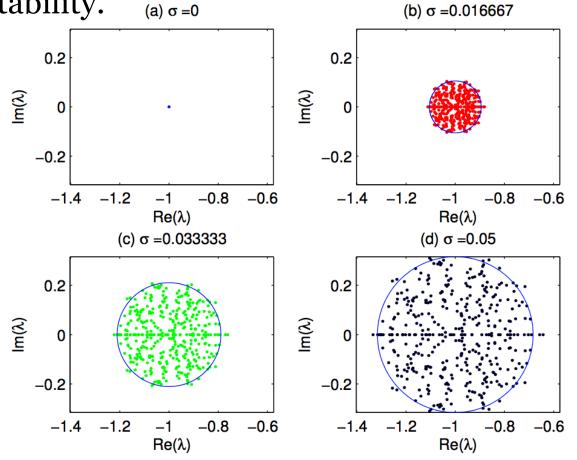
#### Complexity-stability in May's model

n-number of species (or proteins or genes) determines size of matr

- C=(number of links)/(number of possible pairs) realized connectance among parts and related to complexity determines number of non-zero entries in interaction matrix A
- σ—standard deviation/width of normal distribution from which interactions are randomly sampled. Related to strength of interaction.
- $\mu$ -mean interaction strength=0 in May



Stability analysis and eigenvalue theorem Allow n to be large and non-diagonal entries into matrix are randon Seems difficult to calculate eigenvalues, but referred to theorem by Wigner semi-circle law. Numerically found that eigenvalues fall in circle centered at -1 that grows as  $\sqrt{nC\sigma}$  and eventually crosses 0, implying instability. (a)  $\sigma = 0$  (b)  $\sigma = 0.016667$ 



Karl Nyman thesis

#### Seems counter to what we see in nature from genes to proteins to ecosystems. Possible changes to assumptions

- 1. Refine what we mean by instability in mathematical system versus ecological system (e.g., Holling 1973 resilience paper).
- 1. Interaction matrices are not random. There is structure/hierarchy/modularity through all of these, and this is where a lot of the interesting biological processes enter.
- 3. How do realistic dynamical equations map onto May's definition of interaction matrix, *A*, and associated stability analysis.

4. Does not factor in environment (meaning body size, climate, diseases, etc.) can and how it changes over relevant time scales. Maybe never at equilibrium/fixed point to perturb away from.

#### Structured interaction matrices

#### Why ecological networks?

1950's Paradigm:

**Complex communities MORE** stable than simple communities



1970's Challenge:

Complex communities LESS stable than simple communities



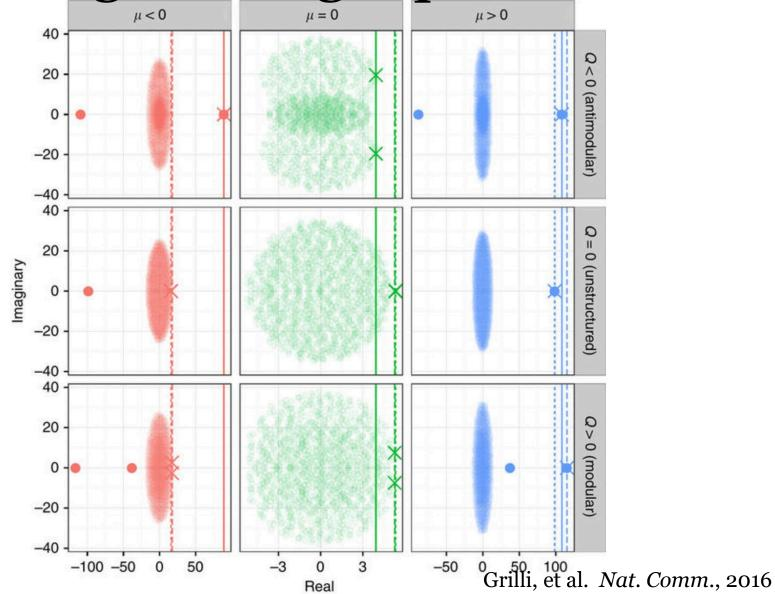




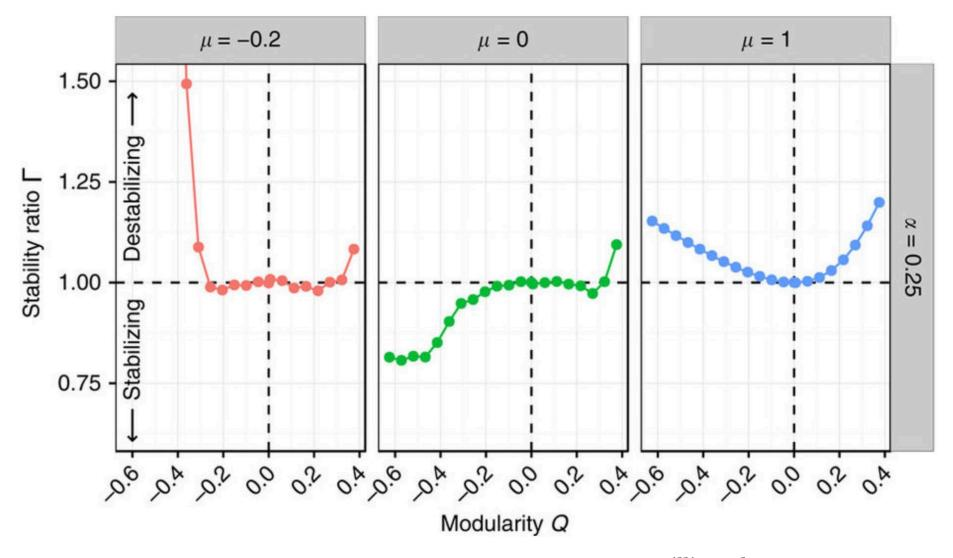
**Current & Future Research:** 

"Devious strategies" that promote stability and species coexistence

# Modularity and mean interaction strength change spectrum

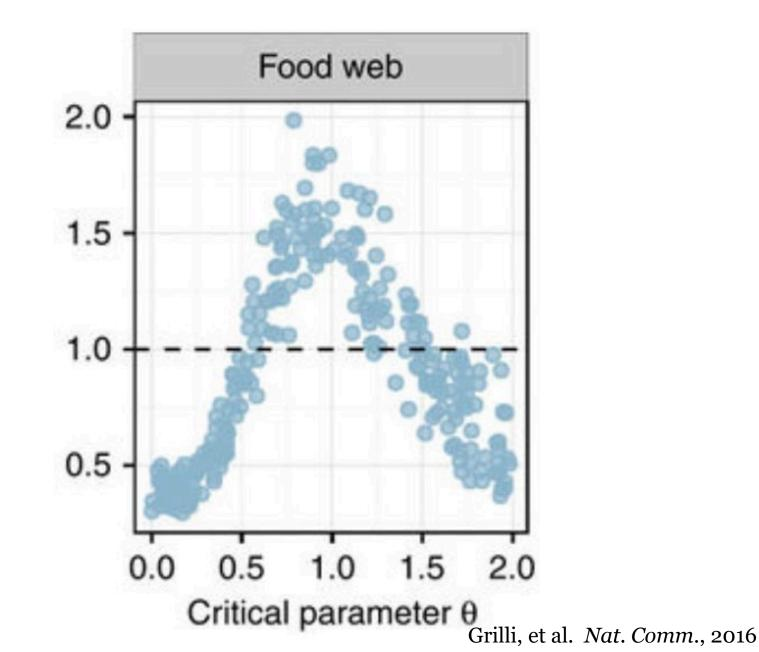


# Modularity and mean interaction strength change spectrum shape

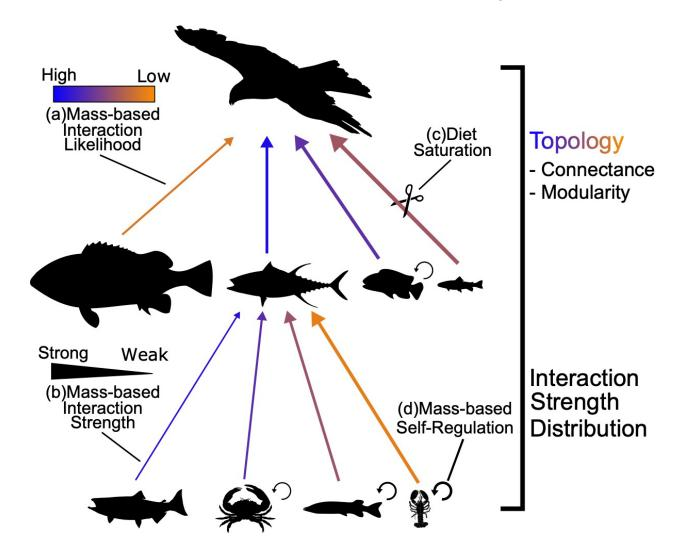


Grilli, et al. Nat. Comm., 2016

#### Positive vs. negative interactions

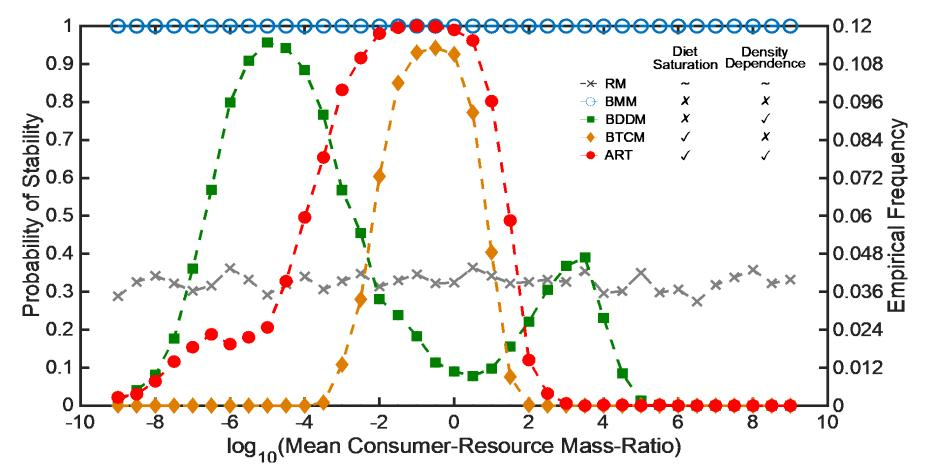


#### Types of body mass constraints create modularity



Lin, Wieczynski, and Savage, submitted

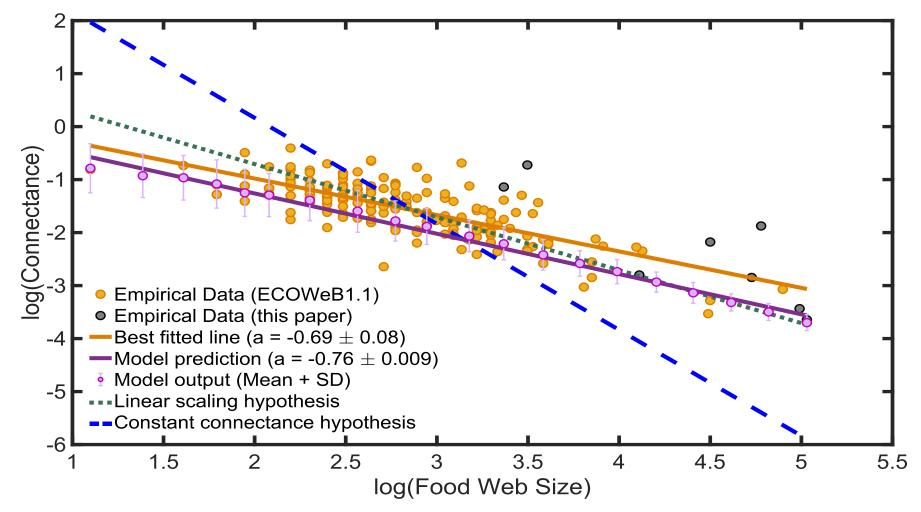
## How does stability depend on each type of constraint?



Consumption most crucial and relates to row-sum

Lin, Wieczynski, and Savage, submitted

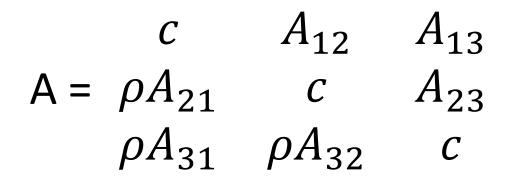
## ART model correctly predicts connectance



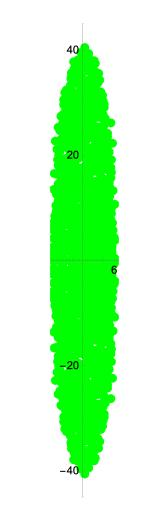
Lin, Wieczynski, and Savage, submitted

#### Correlations across diagonal of matrix and elliptical spectrum law


#### **Correlation** $\rho \Rightarrow$ **Girko's elliptic law**



### Correlation $\rho = -0.8$

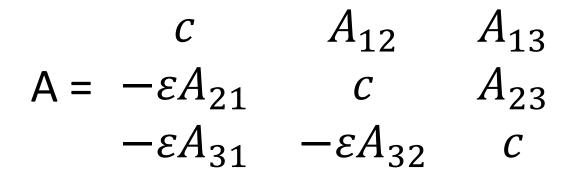


### Correlation $\rho = 0.8$



#### Food webs are fractionally anti-symmetric

#### Ecological elliptic law $\rho = -\varepsilon$



 $-\varepsilon$  equals correlation in last plots. Therefore, this structure will make spectrum an ellipse stretched out much more on imaginary axis than real axis, thus shrinking real axis and size of eigenvalues to make it more stable! Typically,  $\varepsilon$ ~0.1, but if it were 1, we'd be infinitely stable. (Actually not surprising because that corresponds to a fully anti-asymmetric matrix.)

#### Ecological elliptic law $\rho = -\varepsilon$

$$c A_{12} A_{13} \\ A = -\varepsilon A_{21} c A_{23} \\ -\varepsilon A_{31} -\varepsilon A_{32} c$$

 $\varepsilon = 1 \Rightarrow$ Purely anti-symmetric matrix (~stable)  $\varepsilon = -1 \Rightarrow$ Purely symmetric matrix (~unstable)  $\varepsilon = 0 \Rightarrow$ Purely triangular matrix (~c)

 $\rho = 0 \Rightarrow$ Purely random matrix (~c)

#### Choice of dynamical equations and details of stability analysis

#### Add interactions

In matrix form

 $\dot{X}(t) = (diag(R) + diag(X(t))A)X(t)$ 

No interactions means

 $A_{ii} = 0$ 

Positive (increases growth) interactions means

 $A_{ij} > 0$ 

Negative (decreases growth) interactions means  $A_{ii} < 0$ 

#### Interaction matrix to network

i=2

i=3

Entries in interaction are where real biology and specifics of system come in. That is where lots of insight and knowledge and choices are made and data is confronted. Also in forming the terms in the equations to being with based on interactions. Here assumes standard random interactions among two things.

## Calculate stability from Jacobian evaluated at fixed point

Perturbation, disturbance, etc

$$\frac{d(\delta X)}{dt} = J(X^*)\delta X + \sigma(\delta X^2)$$

Jacobian (change of coordinates); Gradient of interactions wrt each species

$$J(X^*) = \frac{d}{dX} \left[ \left( \operatorname{diag}(R) + \operatorname{diag}(X(t))A \right) X(t) \right]_{X = X^*}$$

 $\sim$  diag(R)+2diag(X\*(t))A

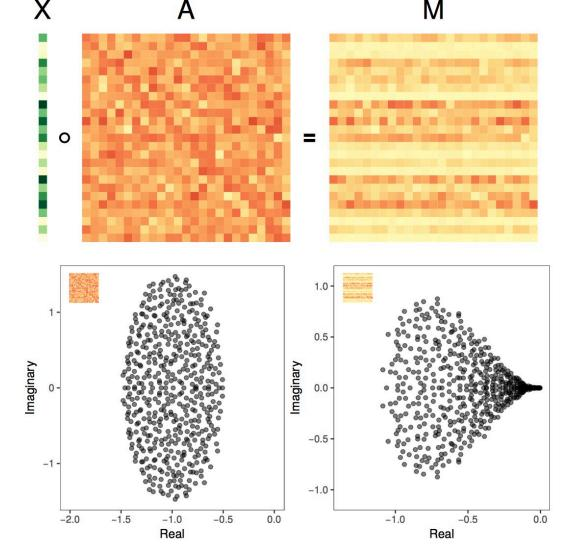
#### What is the equilibrium or fixed point?

$$0 = \dot{X}(t) = (diag(R) + diag(X(t))A)X(t)$$

because assumes things are no longer changing, meaning fixed

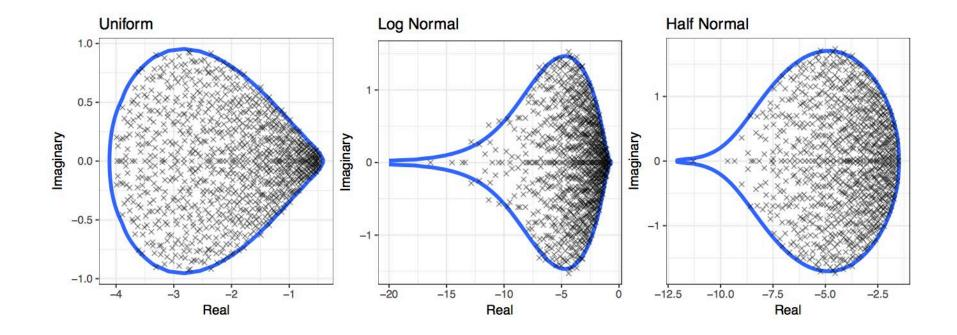
X\* is solution to this equations. Interesting thing here is that this depends on X\* itself and R and not just interactions that constrain equilibrium point of dynamics. Is this correct?

# Change in spectrum using random X (population abundances at fixed point)



Gibbs, Grilli, et al. arXiv, 2017

#### Different choices of randomness



Gibbs, Grilli, et al. arXiv, 2017

#### How else could we do this?

### $0 = \dot{X}(t) = f(X)X$

and if X does not equal o (trivial solution) then

### $0 = f(\mathbf{X}^*)$

#### Still need to find J(x\*) and diagonalize

$$\tilde{J}(x^*) = \frac{d}{dX} \Big[ \operatorname{diag}(\mathbf{R}) + \operatorname{diag}(\mathbf{X}(t)) \mathbf{A} \Big]_{ij} \Big|_{X=X^*} \Longrightarrow \tilde{J}(X^*) = \mathbf{A}$$

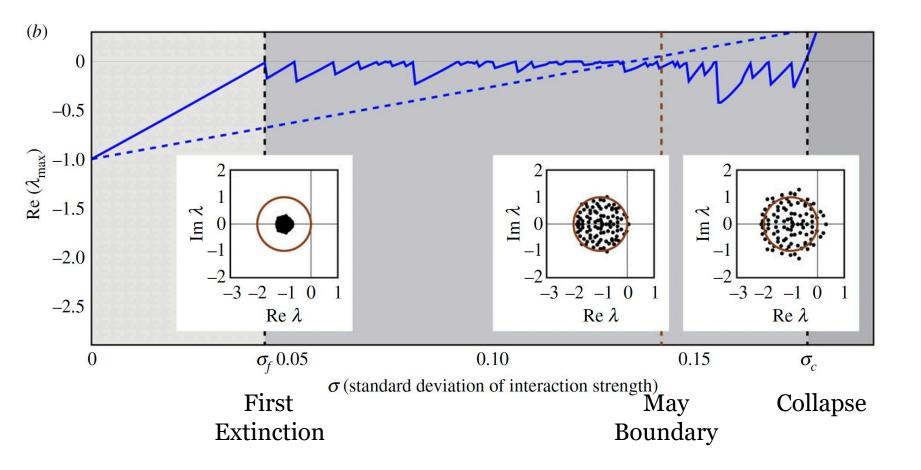
Dependence on  $X^*$  is totally gone now. Only interaction matrix matters now.

This is basically what May did! But only works as long as no zero (trivial) abundances, i.e., extinctions.

## Analysis of complexity-stability continuum

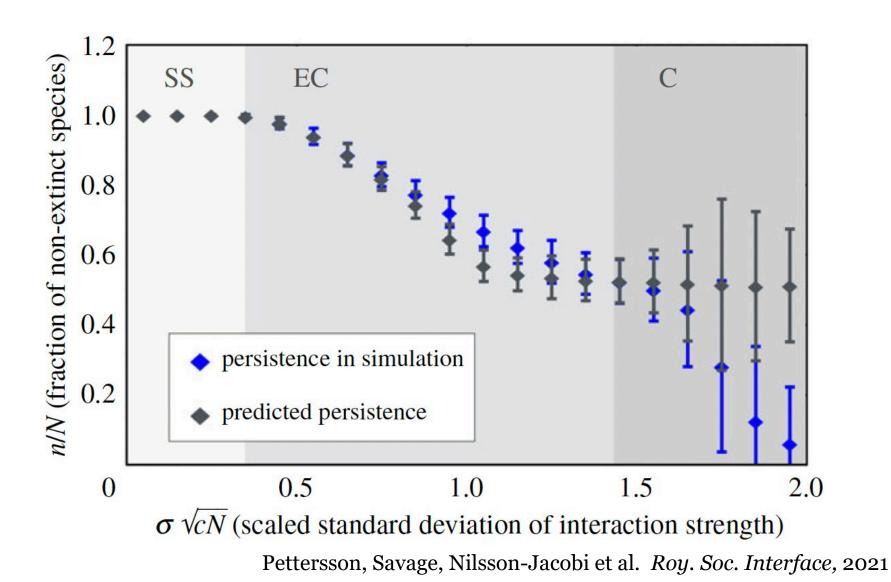
Pettersson, Savage, Nilsson-Jacobi et al. Roy. Soc. Interface, 2021

#### Eigenvalue spectrum directly

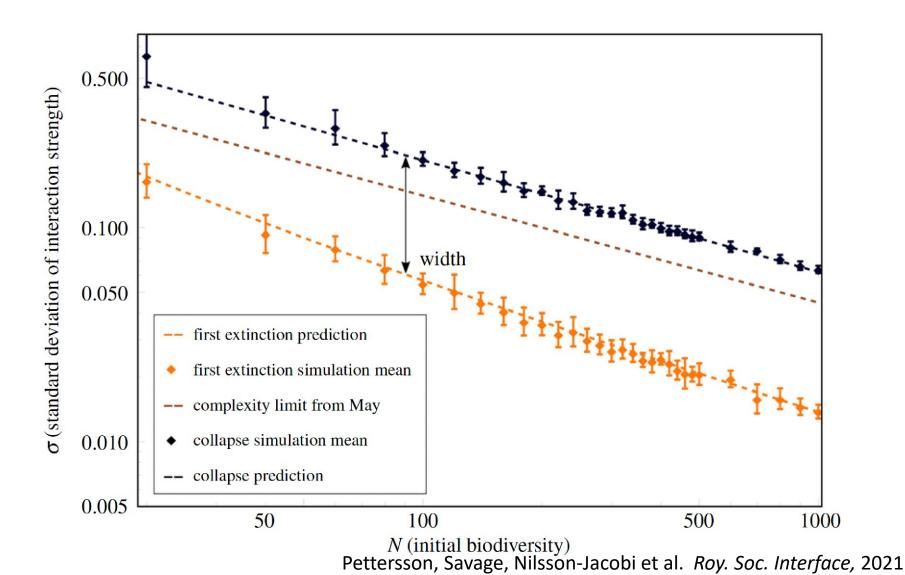


Pettersson, Savage, Nilsson-Jacobi et al. Roy. Soc. Interface, 2021

## Clarifying collapse



### Diversity-Interaction Strength Tradeoff and Scaling Remains Roughly the Same



### Calculating collapse

First zero of equation below defines  $\sigma_f$ 

$$f_{\min}(x) = N(1 - F(x))^{N-1} f(x)$$
  
=  $\frac{Ne^{-(x-\mu_+)^2/2\sigma^2 cN}}{\sigma\sqrt{2\pi cN}} \left(\frac{1}{2} - \frac{1}{\sqrt{\pi}} \int_0^{(x-\mu_+)/\sigma\sqrt{2cN}} e^{-t^2} dt\right)^{N-1}$ 

Collapse boundary defined by previous scaling like May but with different constant based on persistence

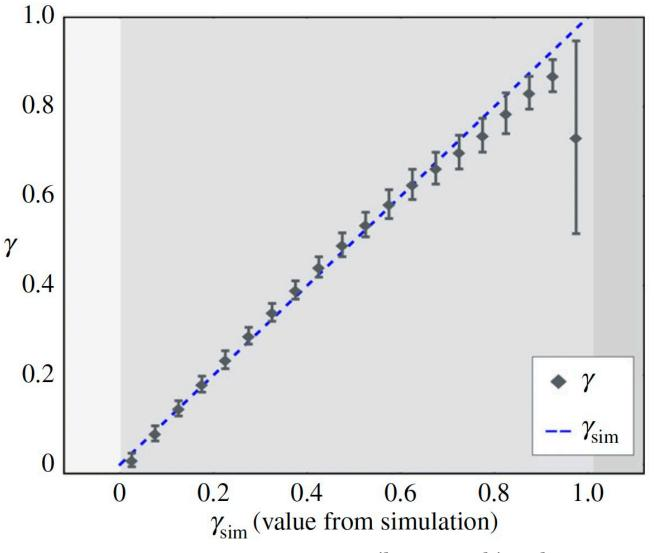
$$\sigma_c = \frac{1}{\sqrt{cNp_c}}$$

Collapse metric

$$\gamma(n) = \frac{\sigma - \sigma_f(N_{\text{pred}}(n))}{w(N_{\text{pred}}(n))}$$

where  $\omega = \sigma_c - \sigma_f$  and  $N_{pred}$  is estimated biodiversity based on empirical biodiversity *n*. Pettersson, Savage, Nilsson-Jacobi et al. *Roy. Soc. Interface*, 2021

# Collapse metric matches numerical solutions

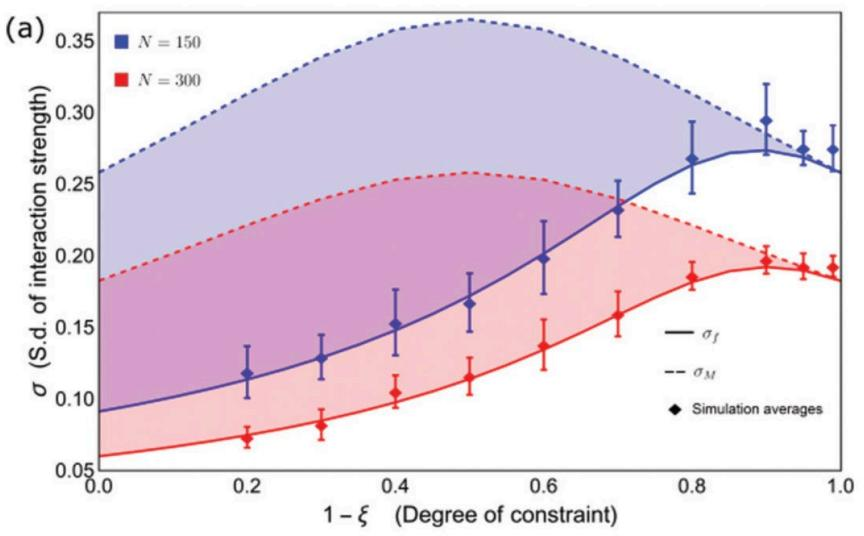


Pettersson, Savage, Nilsson-Jacobi et al. Roy. Soc. Interface, 2021

### Correlations within rows and columns of matrix: row-sum, consumption, and Damuth's rule (EER)

Pettersson, Savage, Nilsson-Jacobi et al. *Phys. Rev. E*, 2022 Lin, Wieczynski, and Savage, submitted

# Row-sum variance and constraint relates to E-C width

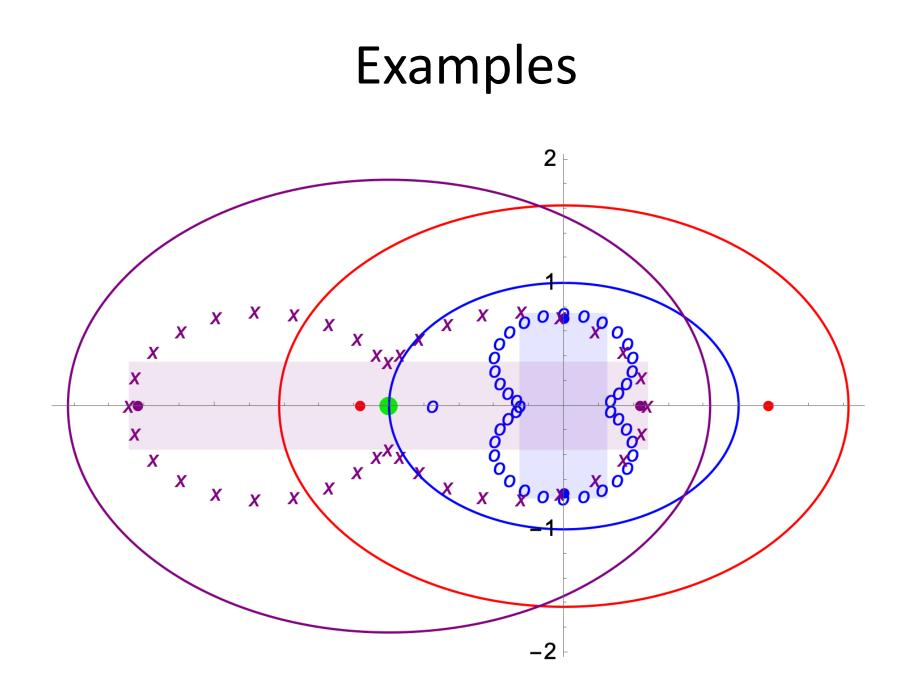


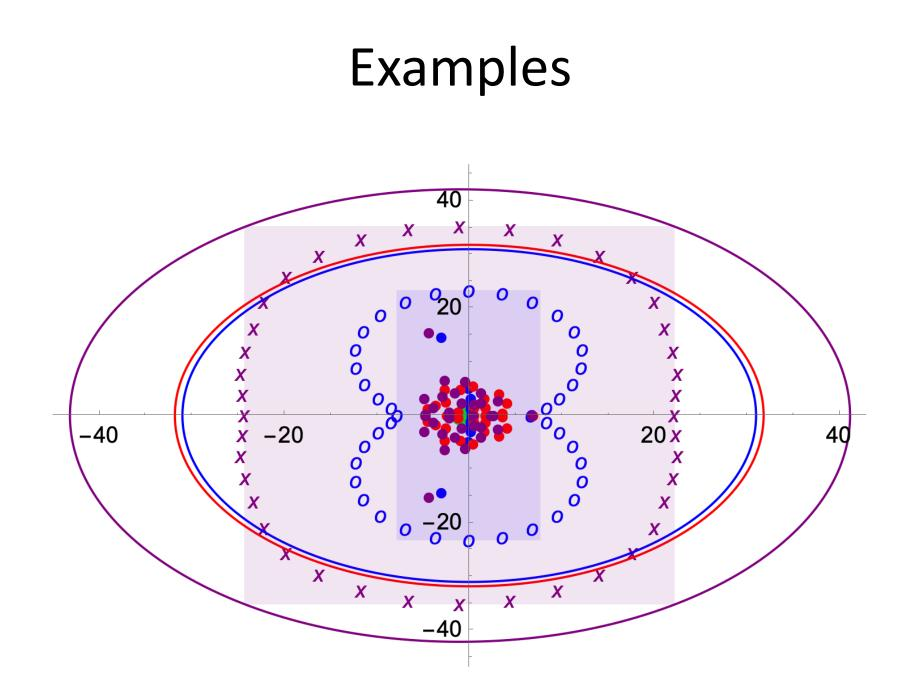
Pettersson, Savage, Nilsson-Jacobi et al. Phys. Rev. E, 2022

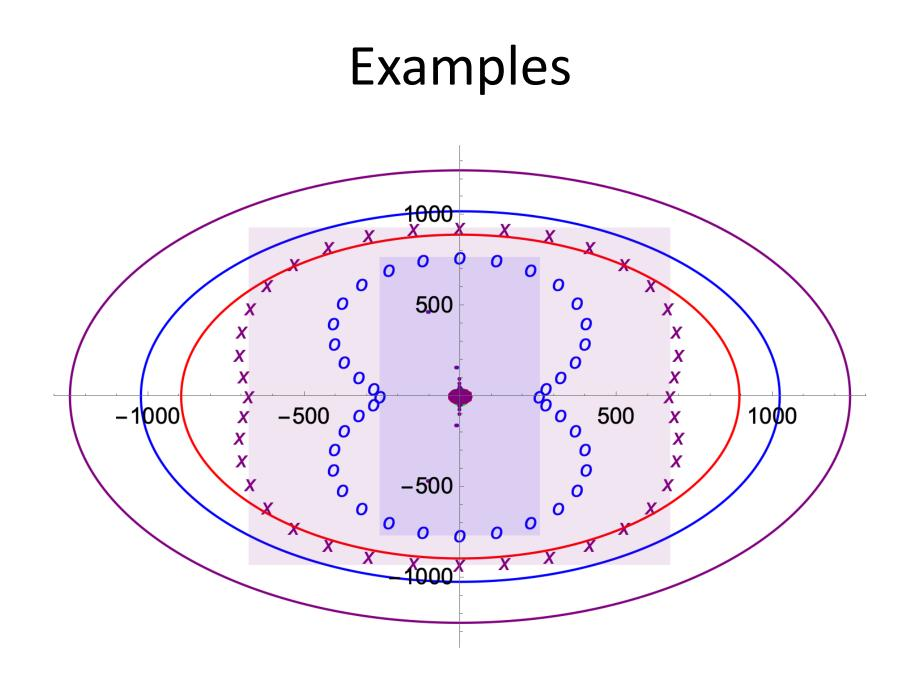
### Better bounds

Gershgorin + Bendixson/Bromwich at board!

Geometric interpretations of eigenvalue spectra







#### Conclusions

- 1. Can calculate collapse beyond just May stability criteria
- 2. Row-sum constraints matter for extinction-continuum and collapse
- 3. Row-sum constraints may relate to consumption constraints

4. Many ways to do row-sum constraint. Choices can be more or less biological or mathematically reasonable and have big influence on how spectrum and stability are affected. My focus now and finding some very interesting results and that it's very little studied.


### People



Martin Nilsson-Jacobi



#### Susanne Pettersson



Tianyun Lin



Ankit Vikrant



Daniel Wieczynski